nikko am Nikko Asset Management

# On the ground in Asia Monthly Insights: Asian Fixed Income (March 2023)

China's re-opening, supportive policy tone seen providing critical counterweight to global macro weakness

By the Asian Fixed Income Team 19 April 2023

# Summary



- It was a volatile month for US Treasuries (USTs). At the end of the month, the benchmark 2-year and 10-year UST yields were at 4.03% and 3.47%, respectively, about 79 basis points (bps) and 45 bps lower compared to end-February.
- Central banks in the region continued to take divergent monetary paths, while key gauges of overall price pressures in the region mostly moderated in February.
- Against a backdrop of a more stable bond market, we prefer relatively higher-yielding Philippine, India and Indonesian government bonds. In addition, there appears to be early signs suggesting that inflationary pressures in these countries have likely peaked, which we see providing further support for these bonds. As for currencies, we expect the Thai baht and Indonesian rupiah to outperform regional peers.
- Asian credits gained 0.90% in March, with positive returns entirely driven by the rally in UST bonds as credit spreads widened about 37 bps. Asian high-grade (HG) credit rose 1.51%, while Asian high-yield (HY) credit retreated 2.31%.
- We expect macro and corporate credit fundamentals across Asia ex-China to stay robust, albeit slightly weaker than in 2022. In all, we expect Asian credit spreads to stay range-bound in the near-term, supported by strong regional fundamentals and fading of extreme fears in the global financial system, while developed economies' recession concerns and lingering caution about unforeseen risks may hinder more notable spread tightening from here.

# **Asian rates and FX**

#### **Market review**

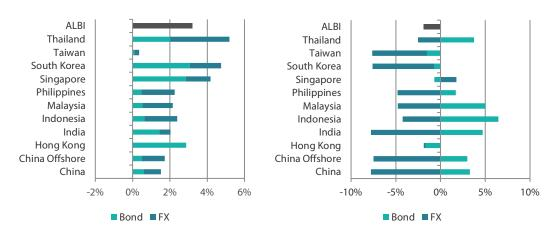
## **US Treasuries rally in March**

It was a volatile month for USTs, with yields initially extending their move higher. Resilience in US growth and inflation, together with hawkish remarks from the US Federal Reserve (Fed) chair, pushed 2-year UST yields to new cycle highs. However, the collapse of Silicon Valley Bank (SVB) prompted an abrupt reversal in sentiment and a significant retracement in UST yields. To prevent panic from spreading through the banking system, US authorities unveiled a sweeping intervention programme. As investors scoured for signs of contagion in the global banking industry, shares and bonds of global banks, including Credit Suisse (CS), plunged. Troubles for the Swiss lender quickly escalated to critical levels. To avert a sudden and disorderly collapse of CS, the Swiss government raced to broker a takeover by UBS. The complete write-down of CS Additional Tier 1 (AT1) bonds a key feature of the deal-initially triggered an outsized negative reaction in the financial community. A semblance of calm was subsequently restored in markets, following assurances by major banking regulators that AT1 securities are placed above common equity instruments in their jurisdictions. Despite the ongoing turmoil in the banking sector, the Fed raised the Fed Funds Rate by 25 basis points (bps). However, the Fed's accompanying statement suggested that it is likely to proceed more cautiously hereon. Separately, US policymakers moved to reassure markets worried over uninsured bank deposits. Towards the month-end, news that First Citizens Bank agreed to acquire SVB's assets eased stress across markets. At end-March, the benchmark 2-year and 10-year UST yields were at 4.03% and 3.47%, respectively, about 79 bps and 45 bps lower compared to end-February.

For one year ending 31 March 2023

### Chart 1: Markit iBoxx Asian Local Bond Index (ALBI)

For the month ending 31 March 2023



Source: Markit iBoxx Asian Local Currency Bond Indices, Bloomberg, 31 March 2023

Note: Bond returns refer to ALBI indices quoted in local currencies while FX refers to local currency movement against USD. ALBI regional index is in USD unhedged terms. Returns are based on historical prices. Past performance is not necessarily indicative of future performance.

## Thailand and the Philippines raise rates while Malaysia and Indonesia stand pat

Central banks in the region continued to take divergent monetary paths. Monetary authorities in Thailand and the Philippines each raised their respective policy rates by 25 bps. The Bangko Sentral ng Pilipinas (BSP) also revised down its inflation forecasts for this year and next year to 6% (from 6.1%) and 2.9% (from 3.1%), respectively, noting that the balance of risks continues to "tilt heavily towards the upside". Looking ahead, BSP Governor Felipe Medalla stressed that anchoring inflation expectations remains the central bank's top priority. Meanwhile, Bank Indonesia (BI) and Bank Negara Malaysia (BNM) left interest rates unchanged. According to BNM, its monetary policy stance remains supportive of economic growth. Separately, BI reiterated that the current level of the policy rate is "sufficient" to ensure core inflation remains in check.

Reference to individual stocks is for illustration purpose only and does not guarantee their continued inclusion in the strategy's portfolio, nor constitute a recommendation to buy or sell.



#### Inflationary pressures mostly ease in February

Key gauges of overall price pressures in the region mostly moderated in February. The rise in the headline consumer price index (CPI) numbers in South Korea, India, Singapore, Thailand and the Philippines decelerated. In contrast, the rise in the overall inflation rate in Indonesia accelerated, while the headline CPI in Malaysia was unchanged. The Philippines' 8.6% YoY headline annual inflation rate was lower than the January print as higher food inflation was offset by lower transport inflation. Overall inflation in Thailand eased significantly—to 3.79% from 5.02%—as food and energy inflation moderated. In Singapore, the lower headline print was driven largely by easing private transport inflation although accommodation inflation also edged lower. Meanwhile, overall CPI in Indonesia accelerated to 5.47% YoY in February, up from 5.28% in January, on the back of higher food inflation.

#### China sets a growth target of "around 5%" in 2023

China's National People's Congress convened for its annual session on 5 March. China's premier announced a GDP growth target of "around 5%" in 2023-lower than many external forecasts. Fiscal policy looks less accommodative relative to both market expectations and the 2022 budget. The guidance on monetary policy was largely unchanged, with the guidance for M2 and credit growth generally aligned with nominal GDP growth. Meanwhile, inflationary pressures are projected to remain benign, with the government projecting overall CPI to register "around 3%". Similar to previous years, the recommendations set forth in the Work Report were broad directions and high-level. Details are likely be unveiled after the new government leaders are in place. China reshuffled its government leadership in 2023. President Xi Jinping was handed an unprecedented third term, Li Qiang was named the new premier and People's Bank of China Governor Yi Gang retained his post.

#### Market outlook

#### Prefer Philippine, India and Indonesia bonds

Global rates markets have stabilised as banking sector fears ebbed. Meanwhile, market concerns, which initially centred on apprehension towards more rate hikes, pivoted to bank woes and have now shifted to the wider economy. This has prompted a significant shift lower in market pricing of the Fed rate trajectory and terminal rate expectations. Against a backdrop of a more stable bond market, we prefer relatively higher-yielding Philippine, India and Indonesian government bonds. In addition, there are early signs suggesting that inflationary pressures in these countries may have peaked, which we see providing further support to these bonds.

#### Thai baht and Indonesian rupiah favoured

On currencies, we expect the Thai baht and Indonesian rupiah to outperform regional peers. Expectations that Thailand's current account will rebound to a healthy surplus on the return of Chinese tourists bodes well for the baht. Meanwhile, the positive outlook for Indonesia's foreign direct investment—backed by the government's long-term plan of becoming a manufacturing hub for electric vehicle batteries—is expected to benefit demand for the rupiah.

# **Asian credits**

#### **Market review**

#### Asian credits end higher as USTs rally

Asian credits gained 0.90% in March, with positive returns entirely driven by the rally in UST bonds as credit spreads widened about 37 bps. Weak risk tone led Asian high-grade (HG) credits to outperform Asian high-yield (HY). Asian HG credit returned +1.51%, despite spreads widening about 26 bps, as UST yields fell. Meanwhile, Asian HY credit retreated 2.31%, with spreads widening 124 bps.

Asia credits spreads traded largely range-bound at the start of March, holding well despite the rise in Treasury yields. However, the demise of SVB caused an abrupt reversal in sentiment, sending spreads significantly wider. To reassure markets on the health of the banking system, US authorities unveiled a sweeping intervention programme. As investors looked for signs of contagion in the global banking industry, shares and bonds of global banks, including CS, plummeted. Troubles for the Swiss lender quickly escalated to critical levels. To avert a sudden and disorderly collapse of CS, the Swiss government raced to broker a takeover by UBS. The complete write-down of CS

Reference to individual stocks is for illustration purpose only and does not guarantee their continued inclusion in the strategy's portfolio, nor constitute a recommendation to buy or sell. For sophisticated investors only • en.nikkoam.com

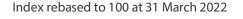


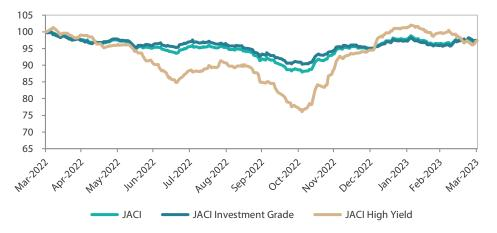
AT1 bonds—a key feature of the deal—initially triggered an outsized negative reaction in the financial community. A semblance of calm was subsequently restored in markets, following assurances by major banking regulators that AT1 securities are placed above common equity instruments in their jurisdictions. As global banking sector fears ebbed, sovereign bond and credit markets stabilised. Nonetheless, despite the rebound in risk tone in the last week of March, Asia credit spreads have now erased the cumulative tightening since the start of the year. Overall, spreads of all major country-segments widened in the month.

#### Primary market remains quiet in March

Primary market activity remained soft as fragile market sentiment led issuers to stay on the sidelines. The HG space saw 10 new issues amounting to about USD 7.4 billion, including the USD 2.5 billion three-tranche issue from Hyundai Capital America and USD 2.0 billion issue from China Taiping Insurance. Meanwhile, the HY space had just five new issues amounting to about USD 525 million.

#### Chart 2: JP Morgan Asia Credit Index (JACI)





Note: Returns in USD. Past performance is not necessarily indicative of future performance. Source: Bloomberg, 31 March 2023

#### **Market outlook**

#### Supportive technicals and resilient fundamentals expected to stay

We are entering a more uncertain phase with multiple cross currents, both regional and global, at play. The quick and decisive actions by regulators and central banks in the US and Europe to stabilise their respective banking sectors are positive for risk sentiment. We expect this to lead to a tightening of credit spreads, particularly within the subordinated financial segments, albeit gradually. However, even as the immediate contagion tail risks have been averted, we expect caution to linger about how recent events, in combination with the cumulative policy rate hikes so far, may affect other corners of the global financial system and create yet unforeseen risks. This will likely limit the degree of credit spread tightening and make it challenging for spreads to return to levels seen earlier in 2023. This is especially so when one considers the risk that the ensuing tightening in bank lending conditions could result in a more severe-than-anticipated recession in developed economies.

At the same time, however, China's re-opening and supportive policy tone may continue to provide a critical counterweight to global macro weakness. Macro and corporate credit fundamentals across Asia ex-China are also expected to stay robust, albeit slightly weaker than in 2022. Indian and ASEAN economies, supported by a rebound in tourism and domestic re-openings, are seen faring better than their peers in export-dependent North Asia. In all, we expect Asian credit spreads to stay range-bound in the near-term, supported by strong regional fundamentals and fading of extreme fears in the global financial system, while developed economies' recession concerns and lingering caution about unforeseen risks may hinder more notable spread tightening from here.

Reference to individual stocks is for illustration purpose only and does not guarantee their continued inclusion in the strategy's portfolio, nor constitute a recommendation to buy or sell.



**Important information:** This document is prepared by Nikko Asset Management Co., Ltd. and/or its affiliates (Nikko AM) and is for distribution only under such circumstances as may be permitted by applicable laws. This document does not constitute personal investment advice or a personal recommendation and it does not consider in any way the objectives, financial situation or needs of any recipients. All recipients are recommended to consult with their independent tax, financial and legal advisers prior to any investment.

This document is for information purposes only and is not intended to be an offer, or a solicitation of an offer, to buy or sell any investments or participate in any trading strategy. Moreover, the information in this document will not affect Nikko AM's investment strategy in any way. The information and opinions in this document have been derived from or reached from sources believed in good faith to be reliable but have not been independently verified. Nikko AM makes no guarantee, representation or warranty, express or implied, and accepts no responsibility or liability for the accuracy or completeness of this document. No reliance should be placed on any assumptions, forecasts, projections, estimates or prospects contained within this document. This document should not be regarded by recipients as a substitute for the exercise of their own judgment. Opinions stated in this document may change without notice.

In any investment, past performance is neither an indication nor guarantee of future performance and a loss of capital may occur. Estimates of future performance are based on assumptions that may not be realised. Investors should be able to withstand the loss of any principal investment. The mention of individual securities, sectors, regions or countries within this document does not imply a recommendation to buy or sell.

Nikko AM accepts no liability whatsoever for any loss or damage of any kind arising out of the use of all or any part of this document, provided that nothing herein excludes or restricts any liability of Nikko AM under applicable regulatory rules or requirements.

All information contained in this document is solely for the attention and use of the intended recipients. Any use beyond that intended by Nikko AM is strictly prohibited.

Japan: The information contained in this document pertaining specifically to the investment products is not directed at persons in Japan nor is it intended for distribution to persons in Japan. Registration Number: Director of the Kanto Local Finance Bureau (Financial Instruments firms) No. 368 Member Associations: The Investment Trusts Association, Japan/Japan Investment Advisers Association.

**United Kingdom:** This document is communicated by Nikko Asset Management Europe Ltd, which is authorised and regulated in the United Kingdom by the Financial Conduct Authority (the FCA) (FRN 122084). This document constitutes a financial promotion for the purposes of the Financial Services and Markets Act 2000 (as amended) (FSMA) and the rules of the FCA in the United Kingdom, and is directed at professional clients as defined in the FCA Handbook of Rules and Guidance.

Luxembourg and Germany: This document is communicated by Nikko Asset Management Luxembourg S.A., which is authorised and regulated in the Grand Duchy of Luxembourg by the Commission de Surveillance du Secateur Financier (the CSSF) as a management company authorised under Chapter 15 of the Law of 17 December 2010 (No S00000717) and as an alternative investment fund manager according to the Law of 12 July 2013 (No. A00002630).

**United States:** This document may not be duplicated, quoted, discussed or otherwise shared without prior consent. Any offering or distribution of a Fund in the United States may only be conducted via a licensed and registered broker-dealer or a duly qualified entity. Nikko Asset Management Americas, Inc. is a United States Registered Investment Adviser.

Singapore: This document is for information to institutional investors as defined in the Securities and Futures Act (Chapter 289), and intermediaries only. Nikko Asset Management Asia Limited (Co. Reg. No. 198202562H) is regulated by the Monetary Authority of Singapore.

Hong Kong: This document is for information to professional investors as defined in the Securities and Futures Ordinance, and intermediaries only. The contents of this document have not been reviewed by the Securities and Futures Commission or any regulatory authority in Hong Kong. Nikko Asset Management Hong Kong Limited is a licensed corporation in Hong Kong.

**New Zealand:** This document is issued in New Zealand by Nikko Asset Management New Zealand Limited (Company No. 606057, FSP22562). It is for the use of wholesale clients, researchers, licensed financial advisers and their authorised representatives only.

Kingdom of Bahrain: The document has not been approved by the Central Bank of Bahrain which takes no responsibility for its contents. No offer to the public to purchase the Strategy will be made in the Kingdom of Bahrain and this document is intended to be read by the addressee only and must not be passed to, issued to, or shown to the public generally.

Kuwait: This document is not for general circulation to the public in Kuwait. The Strategy has not been licensed for offering in Kuwait by the Kuwaiti Capital Markets Authority or any other relevant Kuwaiti government agency. The offering of the Strategy in Kuwait on the basis a private placement or public offering is, therefore, restricted in accordance with Decree Law No. 7 of 2010 and the bylaws thereto (as amended). No private or public offering of the Strategy is being made in Kuwait, and no agreement relating to the sale of the Strategy will be concluded in Kuwait. No marketing or solicitation or inducement activities are being used to offer or market the Strategy in Kuwait.

**Kingdom of Saudi Arabia:** This document is communicated by Nikko Asset Management Europe Ltd (Nikko AME), which is authorised and regulated by the Financial Services and Markets Act 2000 (as amended) (FSMA) and the rules of the Financial Conduct Authority (the FCA) in the United Kingdom (the FCA Rules). This document should not be reproduced, redistributed, or sent directly or indirectly to any other party or published in full or in part for any purpose whatsoever without a prior written permission from Nikko AME.

This document does not constitute investment advice or a personal recommendation and does not consider in any way the suitability or appropriateness of the subject matter for the individual circumstances of any recipient. In providing a person with this document, Nikko AME is not treating that person as a client for the purposes of the FCA Rules other than those relating to financial promotion and that person will not therefore benefit from any protections that would be available to such clients.

Nikko AME and its associates and/or its or their officers, directors or employees may have or have had positions or material interests, may at any time make purchases and/or sales as principal or agent, may provide or have provided corporate finance services to issuers or may provide or



have provided significant advice or investment services in any investments referred to in this document or in related investments. Relevant confidential information, if any, known within any company in the Nikko AM group or Sumitomo Mitsui Trust Holdings group and not available to Nikko AME because of regulations or internal procedure is not reflected in this document. The investments mentioned in this document may not be eligible for sale in some states or countries, and they may not be suitable for all types of investors.

**Oman:** The information contained in this document nether constitutes a public offer of securities in the Sultanate of Oman as contemplated by the Commercial companies law of Oman (Royal decree 4/74) or the Capital Markets Law of Oman (Royal Decree80/98, nor does it constitute an offer to sell, or the solicitation of any offer to buy non-Omani securities in the Sultanate of Oman as contemplated by Article 139 of the Executive Regulations to the Capital Market law (issued by Decision No. 1/2009). This document is not intended to lead to the conclusion of any contract of whatsoever nature within the territory of the Sultanate of Oman.

Qatar (excluding QFC): The Strategies are only being offered to a limited number of investors who are willing and able to conduct an independent investigation of the risks involved in an investment in such Strategies. The document does not constitute an offer to the public and should not be reproduced, redistributed, or sent directly or indirectly to any other party or published in full or in part for any purpose whatsoever without a prior written permission from Nikko Asset Management Europe Ltd (Nikko AME). No transaction will be concluded in your jurisdiction and any inquiries regarding the Strategies should be made to Nikko AME.

United Arab Emirates (excluding DIFC): This document and the information contained herein, do not constitute, and is not intended to constitute, a public offer of securities in the United Arab Emirates and accordingly should not be construed as such. The Strategy is only being offered to a limited number of investors in the UAE who are (a) willing and able to conduct an independent investigation of the risks involved in an investment in such Strategy, and (b) upon their specific request.

The Strategy has not been approved by or licensed or registered with the UAE Central Bank, the Securities and Commodities Authority or any other relevant licensing authorities or governmental agencies in the UAE. This document is for the use of the named addressee only and should not be given or shown to any other person (other than employees, agents or consultants in connection with the addressee's consideration thereof).

No transaction will be concluded in the UAE and any inquiries regarding the Strategy should be made to Nikko Asset Management Europe Ltd.

**Republic of Korea:** This document is being provided for general information purposes only, and shall not, and under no circumstances is, to be construed as, an offering of financial investment products or services. Nikko AM is not making any representation with respect to the eligibility of any person to acquire any financial investment product or service. The offering and sale of any financial investment product is subject to the applicable regulations of the Republic of Korea. Any interests in a fund or collective investment scheme shall be sold after such fund is registered under the private placement registration regime in accordance with the applicable regulations of the Republic of Korea, and the offering of such registered fund shall be conducted only through a locally licensed distributor.

