

# Balancing Act Monthly Insights: Global Multi-Asset (November 2023)

Growth assets reduced to neutral, defensives upgraded to a larger overweight

By the Multi-Asset Team 27 November 2023

# **Snapshot**

The repricing of markets to match the "higher for longer" narrative may have now run its course, seemingly peaking in October when equities and bonds were highly correlated to the downside. We have held on to our view that "higher for longer" is not necessarily bad for equities, as robust earnings are supported by a US economy that continues to grow at above-trend rates. However, we are also sympathetic to the de-rating process where earnings look simply less attractive compared to higher rates across the yield curve.

Central banks seem comfortable with the magnitude of monetary policy tightening to date, acknowledging the lift in long-term rates that is expected to help to cool the economy in the months ahead. The global rate hiking cycle appears mostly complete, at least for now, perhaps ending the six-month sell-off in rates that drew in equities over the last three months.

We believe the odds lean in favour of continuing relief for markets on the back of overly bearish sentiment receding and strong seasonal factors heading into the year-end. Valuations remain attractive across many asset classes and US earnings continue to defy market pessimism. As the dust settles, we see many decent fundamental opportunities to support a better finish to 2023, taking some of the sting out of the lengthy bear market in bonds—the worst in history—which we believe has mostly (finally) run its course.

# Cross-asset<sup>1</sup>

We reduced our growth score to neutral and marginally increased our defensive score again to a slightly larger overweight. The depth of the sell-off in US equities surprised us given that economic growth remains resilient, a notion which has been further reinforced through a decent third-quarter reported earnings season. However, from a cross-asset perspective, given the lift in yields, it is not surprising that flows have been attracted away from equities and into bonds where returns look more durable from a risk-return perspective. As cash yields rise, the risk-return favours short-dated instruments that have decent carry and limited duration risk relative to equities where yields are lower—with equities relying much more heavily on earnings expansion (and therefore decent economic growth) to meet or exceed the return potential of credit.

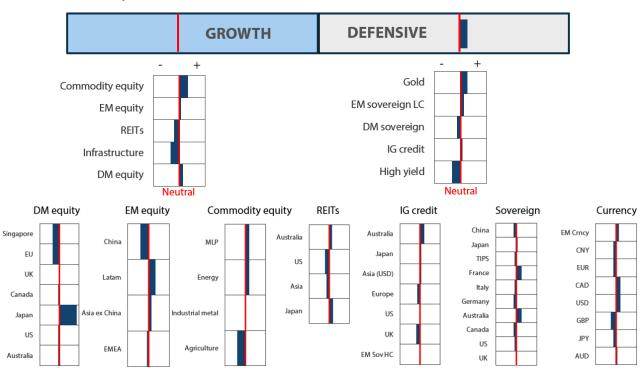
From an economic perspective, above-trend growth outcomes have also come as a bit of a surprise given the extent of aggressive monetary policy tightening. However, it seems that strong US fiscal spending has offered a notable and powerful offset to keep the economic wheels turning. At this juncture, the fiscal impulse is slowing at the margin—mainly driven by the resumption of student loan payments. This is just one data point but it could prove to be important given our belief that easy fiscal policy was a key offset to tight monetary policy. We do not know if or when growth will roll over in the US, but on a net basis, we favour attractive yields over opportunistic growth on a risk-adjusted basis, particularly when one measures the yield against the potential for growth weakness.



Within our growth asset allocations, we still favour mainly commodity-linked equities as a hedge against inflation, which is coming down more slowly than hoped. The overweight to commodity-linked equities is funded by underweights to REITs and infrastructure where yields still look skimpy relative to cash rates. Within defensives, we increased gold to a larger overweight as a better risk hedge, funded from developed market (DM) sovereigns and emerging market (EM) local currency sovereigns.

<sup>1</sup> The Multi Asset team's cross-asset views are expressed at three different levels: (1) growth versus defensive, (2) cross asset within growth and defensive assets, and (3) relative asset views within each asset class. These levels describe our research and intuition that asset classes behave similarly or disparately in predictable ways, such that cross-asset scoring makes sense and ultimately leads to more deliberate and robust portfolio construction.

#### Asset Class Hierarchy (Team View<sup>2</sup>)



<sup>2</sup>The asset classes or sectors mentioned herein are a reflection of the portfolio manager's current view of the investment strategies taken on behalf of the portfolio managed. The research framework is divided into 3 levels of analysis. The scores presented reflect the team's view of each asset relative to others in its asset class. Scores within each asset class will average to neutral, with the exception of Commodity. These comments should not be constituted as an investment research or recommendation advice. Any prediction, projection or forecast on sectors, the economy and/or the market trends is not necessarily indicative of their future state or likely performances.

## **Research views**

#### **Growth assets**

We are neutral on growth assets more as a function of emerging yield opportunities than having specific concerns about the growth outlook. No doubt, given the extent of tightening and very tight financial conditions through October, growth will likely slow in the months ahead. However, the headwind may blow stronger on cyclicals than structural growth opportunities such as in Japan and US tech.

The key tailwinds keeping the US economy afloat are a decent fiscal thrust and strong private sector balance sheets, including a healthy stockpile of excess savings driven by COVID stimulus that is dwindling as consumers spend it. But our analysis suggests that some COVID stimulus still remains to serve as a buffer. The key risk, in our view, is rising unemployment, which looks to be on the cusp of indicating more pain ahead. Even then, it is difficult to say because companies appear to be investing.

While we like specific geographies and segments of the global equity market, relatively short-dated credits offer compelling yields, particularly on a risk-adjusted basis given they rarely return negatively—even in a recession. Still, equities play a role to capture growth opportunities and to naturally hedge inflation as revenues tend to follow nominal growth.



#### Equities caught in a cross-asset shift

Correlations between equities and bonds remain extremely tight, but this condition tends to follow uncertainty driven by the velocity of the change in rates. As the "higher for longer" narrative dissipates and growth concerns come back to the fore, correlations could likely shift to the negative as they did back in March during the banking crisis. Still, some of the shift in positioning is likely to prove more durable.

Quite simply, for those investors primarily interested in yield, it is natural for their capital flows to gravitate away from equities back to fixed income. As short-term credit yields are reaching levels not seen since the 1990s, many investors are taking a second look at these yield instruments—particularly as their yield has recently eclipsed S&P 500 earnings yield for the first time since 2001.

The comparison to the "dot-com bubble" era is foreboding, but it is an apt comparison in terms of assessing yield versus growth opportunity. In the 1990s, the market bubble was driven by speculation and dreams, not from hard profits, so conservative investors were rewarded when the bubble burst. Today, profits and the strength of cashflow are very real, and we think it is sensible to keep a balance between conservative yield and secular growth.

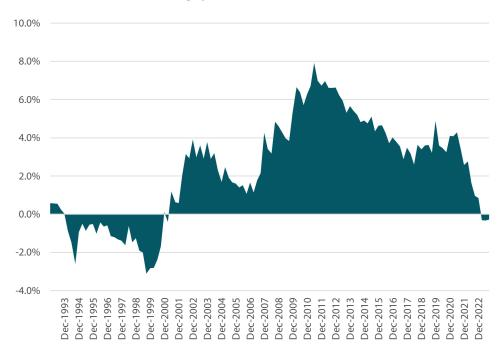


Chart 1: Excess S&P 500 earnings yield above short-term credit

Source: Bloomberg, November 2023

We prefer secular growth in the form of Japan equities that benefit from reflation and significant structural reform that happen to also yield more than 7% when hedged back to US dollars. On this basis, Japan equities will be a high bar to beat simply because of their head start from the extra yield so long as rate differentials remain wide.

We also believe the US tech story remains strong on the back of generative artificial intelligence (AI), which so far has mostly benefited the largest companies like Microsoft, Meta and Nvidia to date. However, compelling applications in this space are in their infancy and while measures of improved productivity are still mainly anecdotal, the potential gains are quite considerable.

We believe AI will accelerate disruption with winners taking significant profits. It is impossible to determine winners and losers at this stage, but clearly large-cap companies with strong cashflow to invest have an early lead and a powerful advantage over those seeking capital that has become quite expensive. For now, we see this dynamic continuing, and retaining a favourable view of large-cap tech makes good sense.

Any reference to a particular security is purely for illustrative purpose only and does not constitute a recommendation to buy, sell or hold any security. Nor should it be relied upon as financial advice in any way.



#### **Conviction views on growth assets**

- Secular growth over cyclical yield: Equities bought for their yield (fixed income replacements), like utilities and REITs, have suffered for better yield alternatives in the fixed income space, and this dynamic is unlikely to dissipate for some time. When it comes to equity balance, secular growth like opportunities in Japan and tech offer the best opportunities in the months and potentially years ahead.
- Commodity-linked equities: Far from secular growth, commodity-linked equities remain the source of materials and energy that remain in relatively short supply. While inflation is dissipating, we do not see it returning to pre-COVID levels—partly driven by demand exceeding supply in this space, which offers a natural hedge.
- <u>Selective emerging markets</u>: We mainly like Taiwan and South Korea for their potential upside in the current turn of the tech hardware cycle, India for their vibrant (and profitable) growth, while Latin America (LatAm) is still a standout for yields and potential upside driven by "friendshoring" and easing rates.

#### **Defensive assets**

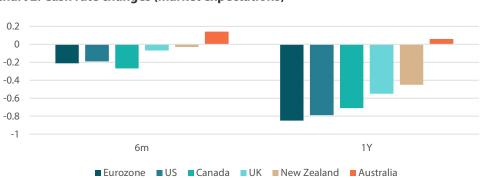
We slightly downgraded our view again on sovereign bonds within our defensive asset classes. The divergence in economic growth outcomes across countries has begun to be more well-defined, with the US continuing to experience above-trend growth, while Europe and the UK are showing signs of strain. Central banks, led by the US Federal Reserve (Fed), have been suggesting that rates may need to stay higher for longer than markets have been expecting since the start of the year. While recent meetings have resulted in no further rate hikes, central banks seem content to let rising long bond yields do some of the work for them.

At the same time, we upgraded our positive view on gold further and maintained our overweight view on investment grade (IG) credit. Gold prices were volatile in the recent month but have since stabilised relative to the US dollar and made new all-time highs against the Japanese yen. This strength in gold has held in the face of rising real yields and a strong dollar, two factors that usually sap demand for the precious metal. It has proven to be an effective hedge against geopolitical risks and elevated inflation pressures. Demand has also stayed strong as central banks continue to diversify their foreign reserves and investor positioning remains light.

IG credit continues to have attractive valuations relative to sovereign bonds. So far through 2023, the global economy has performed stronger than expected, US growth has begun to increase and IG spreads have been more resilient than previously thought. Looking forward in a higher-for-longer environment, IG credit spreads are expected to continue performing well as spreads offset some of the interest rate pain that has been felt.

## **Cash rate expectations converging**

After one of the most aggressive interest rate tightening cycles globally over the past 40 years, market expectations for cash rates globally are now pointing to the hiking cycle coming to an end. Futures markets are pricing interest rate cuts across several countries, with cash rate expectations converging between 4.30% and 5.05% for countries including the US, Canada, UK, New Zealand and Australia. As Chart 2 below shows, the next six months are viewed as a holding period with mostly stable cash rates, before larger cuts begin in 6 to 12 months' time. Australia is the only country in this data set which has expectations of minor hikes, reflecting the fact that the Australian cash rate is only 4.35% compared to 5.5% in the United States, 5.0% in Canada, and 5.25% in the UK.



**Chart 2: Cash rate changes (market expectations)** 

Source: Bloomberg, November 2023



These market expectations reflect the fact that most central bankers believe that the cash rate is in restrictive territory and are achieving their objective of bringing inflation back in line with central bank targets. Interestingly, while inflation has been persistently high over the past 18 months, the breakeven inflation market has been expecting a more benign environment for the next five years. Market pricing for Canada and the US see inflation over the next five years only marginally above 2%, while Australia sits at 2.8% which is in the Reserve Bank of Australia's 2–3% target band. Overall market pricing thus gives a good indication for why the markets are willing to start betting on cash rate cuts globally, and if inflation is back under control and cash rates are restrictive, it implies some easing will be required. The UK is the country which markets still believe will see high levels of inflation, as expectations run closer to 4%.

Chart 3: Five-year breakeven inflation



Source: Bloomberg, November 2023

However, while the market is willing to start taking bets on lower cash rates, the messaging so far from central banks such as the Fed is one of caution. When asked about interest rate cuts in the press conference after the 31 October-1 November Open Market Committee meeting, Fed Chair Jerome Powell responded that "the fact is the Committee is not thinking about rate cuts right now at all", and later went on to say that "it's fair to say... the question we're asking is, should we hike more". This caution seems to stem from the Fed's view that they need to ensure that they have completed the job of taming inflation, before signalling that conditions can move away from restrictive levels. Given the amount of tightening and pace with which inflation has moved back towards central bank targets, we view the markets' pricing as the potentially more correct interpretation of the current cash rate outlook. At some stage over the next 6–12 months, interest rate cuts may occur, and this should breathe new life into defensive and growth assets alike.

#### **Conviction views on defensive assets**

- Short-dated IG credit: Credit spreads remain at fair levels but inverse yield curves in many markets make longer-dated credit less attractive, leaving shorter-dated credit as our preference.
- Gold is still an attractive hedge: Gold has been resilient in the face of rising real yields and a strong US dollar, while proving to be an effective hedge against geopolitical risks and sticky inflation pressures.
- Attractive yields in EM: Real yields in this sector are generally very attractive and we
  prefer quality EM currencies against the backdrop of a generally weaker dollar.



#### **Process**

In-house research to understand the key drivers of return:

Valuation	Momentum	Macro
Quant models to assess relative value	Quant models to measure asset momentum over the medium term	Analyse macro cycles with tested correlation to asset
Example for equity use 5Y CAPE, P/B & ROE	Used to inform valuation model	Monetary policy, fiscal policy, consumer, earnings & liquidity cycles
Example		
+	N	N
	Final Score +	

**Important information:** This document is prepared by Nikko Asset Management Co., Ltd. and/or its affiliates (Nikko AM) and is for distribution only under such circumstances as may be permitted by applicable laws. This document does not constitute personal investment advice or a personal recommendation and it does not consider in any way the objectives, financial situation or needs of any recipients. All recipients are recommended to consult with their independent tax, financial and legal advisers prior to any investment.

This document is for information purposes only and is not intended to be an offer, or a solicitation of an offer, to buy or sell any investments or participate in any trading strategy. Moreover, the information in this document will not affect Nikko AM's investment strategy in any way. The information and opinions in this document have been derived from or reached from sources believed in good faith to be reliable but have not been independently verified. Nikko AM makes no guarantee, representation or warranty, express or implied, and accepts no responsibility or liability for the accuracy or completeness of this document. No reliance should be placed on any assumptions, forecasts, projections, estimates or prospects contained within this document. This document should not be regarded by recipients as a substitute for the exercise of their own judgment. Opinions stated in this document may change without notice.

In any investment, past performance is neither an indication nor guarantee of future performance and a loss of capital may occur. Estimates of future performance are based on assumptions that may not be realised. Investors should be able to withstand the loss of any principal investment. The mention of individual securities, sectors, regions or countries within this document does not imply a recommendation to buy or sell.

Nikko AM accepts no liability whatsoever for any loss or damage of any kind arising out of the use of all or any part of this document, provided that nothing herein excludes or restricts any liability of Nikko AM under applicable regulatory rules or requirements.

All information contained in this document is solely for the attention and use of the intended recipients. Any use beyond that intended by Nikko AM is strictly prohibited.

Japan: The information contained in this document pertaining specifically to the investment products is not directed at persons in Japan nor is it intended for distribution to persons in Japan. Registration Number: Director of the Kanto Local Finance Bureau (Financial Instruments firms) No. 368 Member Associations: The Investment Trusts Association, Japan/Japan Investment Advisers Association.

**United Kingdom**: This document is communicated by Nikko Asset Management Europe Ltd, which is authorised and regulated in the United Kingdom by the Financial Conduct Authority (the FCA) (FRN 122084). This document constitutes a financial promotion for the purposes of the Financial Services and Markets Act 2000 (as amended) (FSMA) and the rules of the FCA in the United Kingdom, and is directed at professional clients as defined in the FCA Handbook of Rules and Guidance.

Luxembourg and Germany: This document is communicated by Nikko Asset Management Luxembourg S.A., which is authorised and regulated in the Grand Duchy of Luxembourg by the Commission de Surveillance du Secateur Financier (the CSSF) as a management company authorised under Chapter 15 of the Law of 17 December 2010 (No S00000717) and as an alternative investment fund manager according to the Law of 12 July 2013 (No. A00002630).

**United States**: This document may not be duplicated, quoted, discussed or otherwise shared without prior consent. Any offering or distribution of a Fund in the United States may only be conducted via a licensed and registered broker-dealer or a duly qualified entity. Nikko Asset Management Americas, Inc. is a United States Registered Investment Adviser.

**Singapore**: This document is for information to institutional investors as defined in the Securities and Futures Act (Chapter 289), and intermediaries only. Nikko Asset Management Asia Limited (Co. Reg. No. 198202562H) is regulated by the Monetary Authority of Singapore.



Hong Kong: This document is for information to professional investors as defined in the Securities and Futures Ordinance, and intermediaries only. The contents of this document have not been reviewed by the Securities and Futures Commission or any regulatory authority in Hong Kong. Nikko Asset Management Hong Kong Limited is a licensed corporation in Hong Kong.

**New Zealand**: This document is issued in New Zealand by Nikko Asset Management New Zealand Limited (Company No. 606057, FSP22562). It is for the use of wholesale clients, researchers, licensed financial advisers and their authorised representatives only.

Kingdom of Bahrain: The document has not been approved by the Central Bank of Bahrain which takes no responsibility for its contents. No offer to the public to purchase the Strategy will be made in the Kingdom of Bahrain and this document is intended to be read by the addressee only and must not be passed to, issued to, or shown to the public generally.

**Kuwait**: This document is not for general circulation to the public in Kuwait. The Strategy has not been licensed for offering in Kuwait by the Kuwaiti Capital Markets Authority or any other relevant Kuwaiti government agency. The offering of the Strategy in Kuwait on the basis a private placement or public offering is, therefore, restricted in accordance with Decree Law No. 7 of 2010 and the bylaws thereto (as amended). No private or public offering of the Strategy is being made in Kuwait, and no agreement relating to the sale of the Strategy will be concluded in Kuwait. No marketing or solicitation or inducement activities are being used to offer or market the Strategy in Kuwait.

Kingdom of Saudi Arabia: This document is communicated by Nikko Asset Management Europe Ltd (Nikko AME), which is authorised and regulated by the Financial Services and Markets Act 2000 (as amended) (FSMA) and the rules of the Financial Conduct Authority (the FCA) in the United Kingdom (the FCA Rules). This document should not be reproduced, redistributed, or sent directly or indirectly to any other party or published in full or in part for any purpose whatsoever without a prior written permission from Nikko AME.

This document does not constitute investment advice or a personal recommendation and does not consider in any way the suitability or appropriateness of the subject matter for the individual circumstances of any recipient. In providing a person with this document, Nikko AME is not treating that person as a client for the purposes of the FCA Rules other than those relating to financial promotion and that person will not therefore benefit from any protections that would be available to such clients.

Nikko AME and its associates and/or its or their officers, directors or employees may have or have had positions or material interests, may at any time make purchases and/or sales as principal or agent, may provide or have provided corporate finance services to issuers or may provide or have provided significant advice or investment services in any investments referred to in this document or in related investments. Relevant confidential information, if any, known within any company in the Nikko AM group or Sumitomo Mitsui Trust Holdings group and not available to Nikko AME because of regulations or internal procedure is not reflected in this document. The investments mentioned in this document may not be eligible for sale in some states or countries, and they may not be suitable for all types of investors.

Oman: The information contained in this document nether constitutes a public offer of securities in the Sultanate of Oman as contemplated by the Commercial companies law of Oman (Royal decree 4/74) or the Capital Markets Law of Oman (Royal Decree80/98, nor does it constitute an offer to sell, or the solicitation of any offer to buy non-Omani securities in the Sultanate of Oman as contemplated by Article 139 of the Executive Regulations to the Capital Market law (issued by Decision No. 1/2009). This document is not intended to lead to the conclusion of any contract of whatsoever nature within the territory of the Sultanate of Oman.

Qatar (excluding QFC): The Strategies are only being offered to a limited number of investors who are willing and able to conduct an independent investigation of the risks involved in an investment in such Strategies. The document does not constitute an offer to the public and should not be reproduced, redistributed, or sent directly or indirectly to any other party or published in full or in part for any purpose whatsoever without a prior written permission from Nikko Asset Management Europe Ltd (Nikko AME). No transaction will be concluded in your jurisdiction and any inquiries regarding the Strategies should be made to Nikko AME.

United Arab Emirates (excluding DIFC): This document and the information contained herein, do not constitute, and is not intended to constitute, a public offer of securities in the United Arab Emirates and accordingly should not be construed as such. The Strategy is only being offered to a limited number of investors in the UAE who are (a) willing and able to conduct an independent investigation of the risks involved in an investment in such Strategy, and (b) upon their specific request. The Strategy has not been approved by or licensed or registered with the UAE Central Bank, the Securities and Commodities Authority or any other relevant licensing authorities or governmental agencies in the UAE. This document is for the use of the named addressee only and should not be given or shown to any other person (other than employees, agents or consultants in connection with the addressee's consideration thereof). No transaction will be concluded in the UAE and any inquiries regarding the Strategy should be made to Nikko Asset Management Europe Ltd.

Republic of Korea: This document is being provided for general information purposes only, and shall not, and under no circumstances is, to be construed as, an offering of financial investment products or services. Nikko AM is not making any representation with respect to the eligibility of any person to acquire any financial investment product or service. The offering and sale of any financial investment product is subject to the applicable regulations of the Republic of Korea. Any interests in a fund or collective investment scheme shall be sold after such fund is registered under the private placement registration regime in accordance with the applicable regulations of the Republic of Korea, and the offering of such registered fund shall be conducted only through a locally licensed distributor.