



Harnessing Change Monthly Insights: Asian Equity (May 2025)

Market volatility has come down from April highs, but uncertainty remains

By the Asian Equity Team 10 June 2025

Summary



- Markets, while volatile, have continued to recover, and we are now seeing an easing of trade tensions. However, in these uncertain times, one thing remains clear—uncertainty itself. The situation remains fluid, and against such a background we expect Chinese policy support to stimulate consumption and business activities.
- Another reason to be constructive on Chinese equities is the country's positive liquidity dynamics, and this could lead domestic institutions to redirect their capital to equity markets for more attractive returns. Elsewhere, India remains a compelling long-term investment opportunity despite short-term challenges; pro-growth consumption policies and structural reforms will likely enable Indian companies to recover in the year ahead.
- Markets moved up in May, thanks to the 90-day truce on the US-China tariff war and the US-Britain trade deal, which somewhat eased concerns over global trade. Top-performing Asian markets included Taiwan (+12.5%), Indonesia (+9.6%), Hong Kong (+9.3%) and South Korea (+7.8%), while Thailand (-3.3%) and Malaysia (-0.5%) underperformed.
- While the stock markets of South Korea and Taiwan are among the most sensitive to trade disruption, we have observed several companies already adapting to limit those risks. In ASEAN, amid uncertainties regarding structural reforms and political issues, we prefer the markets of Singapore and Malaysia with their relatively stable politics and tech-driven economic growth.

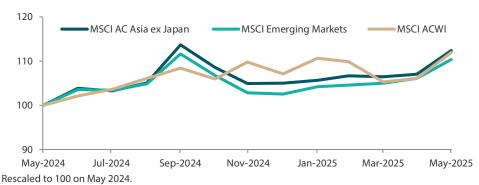


Market review

Banner month for markets as trade tensions ease

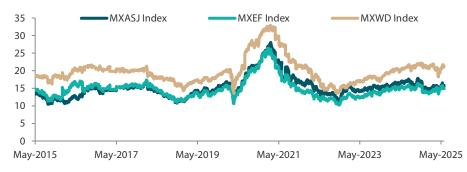
Most of Asia's markets ended May in positive territory, lifted by optimism over progress in trade talks that allayed fears of a tariffs-fuelled global economic slowdown. The UK became the first country to seal an agreement with President Donald Trump since his "Liberation Day" tariff spree. Elsewhere, tensions between the US and China eased, leading to a temporary halt in new duties between the world's two largest economies. Markets welcomed another twist in the Trump trade tariff drama, when a federal trade court deemed his new levies as illegal—although the ruling has since been temporarily put on hold. The MSCI Asia Ex Japan Index advanced 5.3% in US dollar (USD) terms over the month.

Chart 1: 1-yr market performance of MSCI AC Asia ex Japan vs. Emerging Markets vs. All Country World Index



Source: Bloomberg, 31 May 2025. Returns are in USD. Past performance is not necessarily indicative of future performance.

Chart 2: MSCI AC Asia ex Japan versus Emerging Markets versus All Country World Index price-to-earnings



Source: Bloomberg, 31 May 2025. Returns are in USD. Past performance is not necessarily indicative of future performance.

Taiwan drives the gains in the region

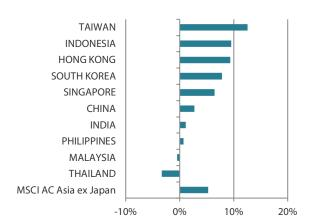
Tech-heavy Taiwan was one of the region's top performers during the month. Underpinning the market's robust performance, Taiwan's export orders hit a record high of USD 56.4 billion in April, driven by demand for artificial intelligence (AI) applications. Separately, the Taiwan dollar saw an unprecedented surge amid speculation that Washington has pressured them to strengthen the local currency in return for trade concessions. However, Taiwan's central bank has since refuted claims that exchange rates were part of the US trade negotiation. Elsewhere, Indonesia's market was also a top performer within the region. In addition to positive domestic political developments, the market received a boost as Bank Indonesia in May cut key interest rates for the second time this year as it looks to maintain stability of the Indonesian rupiah and to boost economic growth.

Chinese equities were supported as the People's Bank of China cut the benchmark lending rates in a move to boost its economy; the PBOC trimmed the 1-year loan prime rate (LPR) was to 3% from 3.1% and the 5-year LPR to 3.5% from 3.6%. Chinese equities further benefitted from Beijing's agreement with Washington to drastically reduce tit-for-tat tariffs for an initial 90-day period. Hong Kong also welcomed the details of the US-China trade deal.

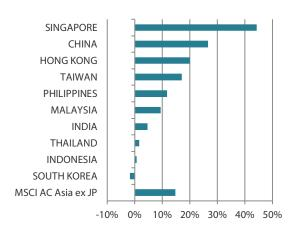


Chart 3: MSCI AC Asia ex Japan Index¹

For the month ending 31 May 2025



For the year ending 31 May 2025



Source: Bloomberg, 31 May 2025.

¹Note: Equity returns refer to MSCI indices quoted in USD. Returns are based on historical prices. Past performance is not necessarily indicative of future performance.

Market outlook

Chinese policy expected to support to stimulate consumption and business activities

Although they remain volatile, the markets continued to recover following the de-escalation of the Trump administration's "reciprocal" tariffs rhetoric. The most notable development was the US-China agreement announced on 12 May, initiating a 90-days period of tariff reduction effective 14 May, from 145% to 30%. While there notable easing of trade policy tensions, the situation remains uncertain; against such a background we expect Chinese policy support to stimulate consumption and business activities. We continue to see green shoots in China's real estate market, which is showing signs of stabilising, along with a more active stock market rally from a low base.

Another reason to be constructive on Chinese equities is the positive liquidity dynamics in China. Low government bond yields reflect this positive liquidity environment and could prompt domestic institutions to redirect their capital to equity markets for better returns. To that end, China's securities regulator is further encouraging more investments in the equity market by unveiling measures for state-owned insurance firms to invest 30% of annual premiums from new policies in the domestic A-share markets. Despite uncertainty stemming from US tariffs and retaliatory measures from Beijing, there are encouraging signs that the situation may continue to improve.

India remains a compelling destination for long-term investments despite near-term challenges

We believe that India remains a compelling long-term investment opportunity despite short-term challenges it faces. Pro-growth consumption policies and structural reforms may enable Indian companies to recover in the year ahead. We see the Indian market's recent correction as a healthy occurrence that hopefully presents investors with opportunities to invest in some high-quality companies at much more reasonable valuations. We still maintain a cautious view on India, given the challenges in earnings growth faced by its small-cap companies. However, we are aware that there are attractive large-cap companies in India with bottom-up drivers at more attractive valuations.

Several companies in South Korea and Taiwan already adapting to shifting trade patterns

Despite the recent political turmoil characterised by leadership instability and public protests, South Korea has delivered index returns nearing 20% year-to-date on the back of good corporate results and the "Value-up" programme. In South Korea's election held early in June, the opposition's Lee Jae-myung won the presidency after his predecessor Yoon Suk Yeol's impeachment triggered months of chaos. The market's focus should now turn to Lee's policies aimed at shoring up domestic growth, as he has previously pledged and pushed for a supplementary budget. South Korean companies continue to grow globally and deliver good returns at reasonable valuations. The stock markets of South Korea and Taiwan are among the most sensitive to trade disruption, and we observe several companies already adapting to limit those risks.



Singapore and Malaysia the preferred ASEAN markets on relatively stable politics and tech-driven growth

Looking ahead, ASEAN faces uncertainties regarding structural reforms and political issues, which have caused the region to underperform China significantly year-to-date. Thailand is a notable underperformer, experiencing a significant decline in returns with its index sliding more than 12% due to factors such a decline in foreign tourist numbers, concerns over high household debt, political uncertainties and corporate scandals. Meanwhile, Indonesia's index has delivered a 3% return, after experiencing a good recovery in May following positive political developments. Indonesia's stability is highlighted by the absence of major cabinet reshuffles and its state-owned banks being free of military influence for now. Singapore—where the ruling party had just secured a convincing general election victory—and Malaysia remain the preferred countries, benefitting from relatively stable politics and tech-driven economic growth. We continue to believe that structural drivers of fundamental change remain in the region.

MSCI AC Asia ex Japan Price-to-Earnings Average P/E -1 sd +1 sd

25
20
15
10 -

2020

Chart 4: MSCI AC Asia ex Japan price-to-earnings

Source: Bloomberg, 31 May 2025. Ratios are computed in USD. The horizontal lines represent the average (the middle line) and one standard deviation on either side of this average for the period shown. Past performance is not necessarily indicative of future performance.

2022

2023

2024

2025

2021



Chart 5: MSCI AC Asia ex Japan price-to-book

2018

2019

2017

2015

2016

Source: Bloomberg, 31 May 2025. Ratios are computed in USD. The horizontal lines represent the average (the middle line) and one standard deviation on either side of this average for the period shown. Past performance is not necessarily indicative of future performance.



Important information: This document is prepared by Nikko Asset Management Co., Ltd. and/or its affiliates (Nikko AM) and is for distribution only under such circumstances as may be permitted by applicable laws. This document does not constitute personal investment advice or a personal recommendation and it does not consider in any way the objectives, financial situation or needs of any recipients. All recipients are recommended to consult with their independent tax, financial and legal advisers prior to any investment.

This document is for information purposes only and is not intended to be an offer, or a solicitation of an offer, to buy or sell any investments or participate in any trading strategy. Moreover, the information in this document will not affect Nikko AM's investment strategy in any way. The information and opinions in this document have been derived from or reached from sources believed in good faith to be reliable but have not been independently verified. Nikko AM makes no guarantee, representation or warranty, express or implied, and accepts no responsibility or liability for the accuracy or completeness of this document. No reliance should be placed on any assumptions, forecasts, projections, estimates or prospects contained within this document. This document should not be regarded by recipients as a substitute for the exercise of their own judgment. Opinions stated in this document may change without notice.

In any investment, past performance is neither an indication nor guarantee of future performance and a loss of capital may occur. Estimates of future performance are based on assumptions that may not be realised. Investors should be able to withstand the loss of any principal investment. The mention of individual securities, sectors, regions or countries within this document does not imply a recommendation to buy or sell.

Nikko AM accepts no liability whatsoever for any loss or damage of any kind arising out of the use of all or any part of this document, provided that nothing herein excludes or restricts any liability of Nikko AM under applicable regulatory rules or requirements.

All information contained in this document is solely for the attention and use of the intended recipients. Any use beyond that intended by Nikko AM is strictly prohibited.

Japan: The information contained in this document pertaining specifically to the investment products is not directed at persons in Japan nor is it intended for distribution to persons in Japan. Registration Number: Director of the Kanto Local Finance Bureau (Financial Instruments firms) No. 368 Member Associations: The Investment Trusts Association, Japan/Japan Investment Advisers Association.

United Kingdom: This document is communicated by Nikko Asset Management Europe Ltd, which is authorised and regulated in the United Kingdom by the Financial Conduct Authority (the FCA) (FRN 122084). This document constitutes a financial promotion for the purposes of the Financial Services and Markets Act 2000 (as amended) (FSMA) and the rules of the FCA in the United Kingdom, and is directed at professional clients as defined in the FCA Handbook of Rules and Guidance.

Luxembourg and Germany: This document is communicated by Nikko Asset Management Luxembourg S.A., which is authorised and regulated in the Grand Duchy of Luxembourg by the Commission de Surveillance du Secteur Financier (the CSSF) as a management company authorised under Chapter 15 of the Law of 17 December 2010 (No S00000717) and as an alternative investment fund manager according to the Law of 12 July 2013 (No. A00002630).

United States: This document may not be duplicated, quoted, discussed or otherwise shared without prior consent. An offering of any investments, securities or investment advisory services with respect to securities may only be made by receipt of relevant and complete offering documentation and agreements, as applicable. Any offering or distribution of a Fund in the United States may only be conducted via a licensed and registered broker-dealer or a duly qualified entity. Nikko Asset Management Americas, Inc. is a United States Registered Investment Adviser.

Singapore: This document is for information to institutional investors as defined in the Securities and Futures Act (Chapter 289), and intermediaries only. Nikko Asset Management Asia Limited (Co. Reg. No. 198202562H) is regulated by the Monetary Authority of Singapore.

Hong Kong: This document is for information to professional investors as defined in the Securities and Futures Ordinance, and intermediaries only. The contents of this document have not been reviewed by the Securities and Futures Commission or any regulatory authority in Hong Kong. Nikko Asset Management Hong Kong Limited is a licensed corporation in Hong Kong.

New Zealand: This document is issued in New Zealand by Nikko Asset Management New Zealand Limited (Company No. 606057, FSP22562). It is for the use of wholesale clients, researchers, licensed financial advisers and their authorised representatives only.

Kingdom of Bahrain: The document has not been approved by the Central Bank of Bahrain which takes no responsibility for its contents. No offer to the public to purchase the Strategy will be made in the Kingdom of Bahrain and this document is intended to be read by the addressee only and must not be passed to, issued to, or shown to the public generally.

Kuwait: This document is not for general circulation to the public in Kuwait. The Strategy has not been licensed for offering in Kuwait by the Kuwaiti Capital Markets Authority or any other relevant Kuwaiti government agency. The offering of the Strategy in Kuwait on the basis a private placement or public offering is, therefore, restricted in accordance with Decree Law No. 7 of 2010 and the bylaws thereto (as amended). No private or public offering of the Strategy is being made in Kuwait, and no agreement relating to the sale of the Strategy will be concluded in Kuwait. No marketing or solicitation or inducement activities are being used to offer or market the Strategy in Kuwait.

Kingdom of Saudi Arabia: This document is communicated by Nikko Asset Management Europe Ltd (Nikko AME), which is authorised and regulated by the Financial Services and Markets Act 2000 (as amended) (FSMA) and the rules of the Financial Conduct Authority (the FCA) in the United Kingdom (the FCA Rules). This document should not be reproduced, redistributed, or sent directly or indirectly to any other party or published in full or in part for any purpose whatsoever without a prior written permission from Nikko AME.

This document does not constitute investment advice or a personal recommendation and does not consider in any way the suitability or appropriateness of the subject matter for the individual circumstances of any recipient. In providing a person with this document, Nikko AME is not treating that person as a client for the purposes of the FCA Rules other than those relating to financial promotion and that person will not therefore benefit from any protections that would be available to such clients.

Nikko AME and its associates and/or its or their officers, directors or employees may have or have had positions or material interests, may at any time make purchases and/or sales as principal or agent, may provide or have provided corporate finance services to issuers or may provide or have provided significant advice or investment services in any investments referred to in this document or in related investments. Relevant confidential information, if any, known within any company in the Nikko AM group or Sumitomo Mitsui Trust Holdings group and not available to Nikko AME because of regulations or internal procedure is not reflected in this document. The investments mentioned in this document may not be eligible for sale in some states or countries, and they may not be suitable for all types of investors.



Oman: The information contained in this document nether constitutes a public offer of securities in the Sultanate of Oman as contemplated by the Commercial companies law of Oman (Royal decree 4/74) or the Capital Markets Law of Oman (Royal Decree80/98, nor does it constitute an offer to sell, or the solicitation of any offer to buy non-Omani securities in the Sultanate of Oman as contemplated by Article 139 of the Executive Regulations to the Capital Market law (issued by Decision No. 1/2009). This document is not intended to lead to the conclusion of any contract of whatsoever nature within the territory of the Sultanate of Oman.

Qatar (excluding QFC): The Strategies are only being offered to a limited number of investors who are willing and able to conduct an independent investigation of the risks involved in an investment in such Strategies. The document does not constitute an offer to the public and should not be reproduced, redistributed, or sent directly or indirectly to any other party or published in full or in part for any purpose whatsoever without a prior written permission from Nikko Asset Management Europe Ltd (Nikko AME). No transaction will be concluded in your jurisdiction and any inquiries regarding the Strategies should be made to Nikko AME.

United Arab Emirates (excluding DIFC): This document and the information contained herein, do not constitute, and is not intended to constitute, a public offer of securities in the United Arab Emirates and accordingly should not be construed as such. The Strategy is only being offered to a limited number of investors in the UAE who are (a) willing and able to conduct an independent investigation of the risks involved in an investment in such Strategy, and (b) upon their specific request.

The Strategy has not been approved by or licensed or registered with the UAE Central Bank, the Securities and Commodities Authority or any other relevant licensing authorities or governmental agencies in the UAE. This document is for the use of the named addressee only and should not be given or shown to any other person (other than employees, agents or consultants in connection with the addressee's consideration thereof).

No transaction will be concluded in the UAE and any inquiries regarding the Strategy should be made to Nikko Asset Management Europe Ltd.

Republic of Korea: This document is being provided for general information purposes only, and shall not, and under no circumstances is, to be construed as, an offering of financial investment products or services. Nikko AM is not making any representation with respect to the eligibility of any person to acquire any financial investment product or service. The offering and sale of any financial investment product is subject to the applicable regulations of the Republic of Korea. Any interests in a fund or collective investment scheme shall be sold after such fund is registered under the private placement registration regime in accordance with the applicable regulations of the Republic of Korea, and the offering of such registered fund shall be conducted only through a locally licensed distributor.

Canada: The information provide herein does not constitute any form of financial opinion or investment advice on the part of Nikko AM and it should not be relied on as such. It does not constitute a prospectus, offering memorandum or private placement memorandum in Canada, and may not be used in making any investment decision. It should not be considered a solicitation to buy or an offer to sell a security in Canada. This information is provided for informational and educational use only.